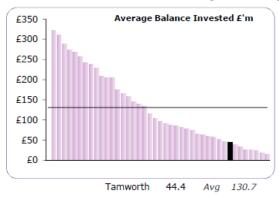
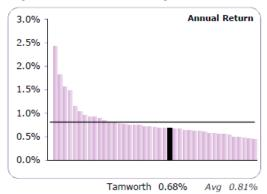
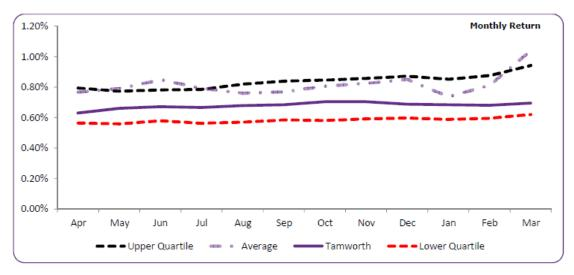
Investment Performance

COMBINED INVESTMENTS (excluding impaired investments)







	April	May	June	1ulv	Aug	Sent	Oct	Nov	Dec	lan	Feb	March	Year
Av Bal £'m		/											
Earned £'k	19.5	22.0	23.6	24.9	26.0	25.8	26.6	25.5	28.0	28.6	26.1	26.1	302.7
Jpper Quartile	0.79%	0.77%	0.78%	0.79%	0.82%	0.84%	0.85%	0.86%	0.87%	0.85%	0.88%	0.94%	0.87%
Average	0.77%	0.79%	0.85%	0.79%	0.76%	0.77%	0.81%	0.82%	0.85%	0.74%	0.81%	1.04%	0.81%
% Return	0.63%	0.66%	0.67%	0.67%	0.68%	0.68%	0.70%	0.70%	0.69%	0.68%	0.68%	0.70%	0.68%
Lower Quartile	0.57%	0.56%	0.58%	0.56%	0.57%	0.58%	0.58%	0.59%	0.60%	0.59%	0.60%	0.62%	0.59%
% Diff from Av	-0.14%	-0.13%	-0.18%	-0.13%	-0.08%	-0.09%	-0.10%	-0.12%	-0.16%	-0.05%	-0.13%	-0.34%	

